


1012 E. Der Gen Motor.



57-82 kVA at 1500/1800 min⁻¹



Watercooled 4-cylinder in-line engine.

Turbocharging and turbocharging with charge air cooling.

Displacement: 0.81/cylinder.

Modern high-pressure fuel injection system with single injection pumps.

Electronic governor (option).

All service points on one side.

Compact design and low weight.

Global service net with over 3,000 locations.

These are the benefits for you:

- Low operating noise level. This eliminates the need for costly noise attenuation measures.
- Exemplary low fuel and oil consumption. Long service intervals save operating costs.
- Easy and cost-effectively installation with minimum weight and small space requirements.
- Outstanding load acceptance ensures an immediately available power supply.
- Incomparably low exhaust emission, meets all industial exhaust regulations.

► Technical data

Engine type		BF4M 1012 E		BF4M 1012 EC	
Speed	min ⁻¹	1500	1800	1500	1800
Frequency	Hz	50	60	50	60
Engine/genset ratings ¹⁾					
Continuous power, ICN (COP) ²⁾	kW	51	54	63	67
Prime power, ICN (PRP) ³⁾	kW	53	56	66	70
Limited-time running power, IFN (LTP) ⁴⁾	kW	56	59	69	74
Typical generator power output (COP) 5)	kVA	57	59	71	74
Typical generator power output (PRP) ⁵⁾	kVA	60	61	75	78
Typical generator power output (LTP) ⁵⁾	kVA	63	65	78	82
Basic engine data					
Inertia moment J					
- Engine without flywheel	kg/m ²	0.122	0.122	0.129	0.129
- Flywheel	kg/m²	1.2	1.2	1.2	1.2
Weight, engine with radiator	kg	_	_	_	_
Governing					
Governor mechanical		Heinzmann	Heinzmann	Heinzmann	Heinzmann
- Speed droop (static)	%	4-5	4-5	4-5	4-5
Governor electronic		Heinzmann	Heinzmann	Heinzmann	Heinzmann
- Speed droop (static, option)	%	0-3	0-3	0-3	0-3
Control quality ⁶⁾		G2	G2	G2	G2
Load acceptance					
Recovery time					
at 80% continuous power (COP)	sec.	1.23	0.9	1.7	1.2
at 100 % continuous power (COP)	sec.	1.23	1.1	2.5	2.2
Fuel system					
Specific fuel consumption at COP ⁷⁾					
100 % load	g/kWh	216	215	210	212
75 % load	g/kWh	211	214	205	207
50 % load	g/kWh	213	214	208	213
25 % load	g/kWh	258	266	244	253
Cooling system/cooling capacity					
Coolant volume engine + radiator	I	13.6	13.6	15.6	15.6
Cooling air volume flow rate (NT/HT)	m³/h	5400/7560	6300/9000	5400/6840	6300/828
Max. permissible air flow resistance	mbar	1.5	1.5	1.5	1 .5
Max. coolant temperature at engine outlet (alarm)	οС	97	97	97	607
Heat quantity dissipated via radiation	kW	91 -	- -	-	97
Lubrication system					
Lube oil consumption of				77	/////
fuel consumption at full load	ca. %	0.3	0.3	0.3	0.3
Lube oil specification		For further det	ails on fuel specific	ation see operating m	nanual
Lube oil volume, oil pan (max./min.)	I	8.5/7.5	8.5/7.5	8.5/7.5	8.5/7.5
Oil temperature max.	°C	130	130	130	130
Full-flow filter	No./I	1/1.0	1/1.0	1/1.0	1/1.0
Min. oil pressure (alarm)	bar	3.0	3.2	3.0	3.2
, ,				II.	- 1

Technical data

ngine type		BF4M 101	2 E	BF4M 101	2 EC
peed	min ⁻¹	1500	1800	1500	1800
requency	Hz	50	60	50	60
combustion air system					
combustion air volume flow (LTP)	m³/h	204	254	248	306
flax. intake vacuum (filter clean)	mbar	10	10	10	10
xhaust system					
xhaust gas mass flow at full load (COP)	kg/h	239	297	287	352
xhaust temperature at full load					
nd 25°C ambient temperature	οС	530	480	515	460
lax. permissible exhaust backpressure	mbar	30	30	30	30
xhaust flange	mm	41	41	41	41
A-Luft (4000)	mg/nm ³	yes	yes	yes	yes
ngine electrics					
lectrical equipment:					
Voltage	V	12	12	12	12
Starter	kW	3,1	3,1	3,1	3,1
Alternator	A/V	55/12	55/12	55/12	55/12
Battery (min. capacity)	-Ah	110	110	110	110
Coolant preheating units	W	820	820	820	820
old-start capability	I Lun	7			
old-start limit temperature:					
with starting aid	°C	-32	-32	-32	-32
without starting aid	PC 3	-15	-15	-15	-15
loise emission ⁸⁾		0			
ound power level	dB(A)/1pW	99	100	99	101
ound pressure level	///				
t full load, 1 m distance	dB(A)	86	87	86	88

- 1) Power reduction caused by altitude and temperature possible. For details refer to DEUTZ.
- 2) Net-continous power 100 % available at flywheel, no time limitation, plus 10 % extra power for governing purposes.
- Net-prime power 100 %, permissible average power output equal to or below 60 %, no time limitation plus 5 % extra power for governing purposes.
- 4) Net-limited-time running power 100 %, which can be delivered during 500 running h/a, there of max. 300 running h/a continuously, no overload permissible; the required extra power for governing purposes must be taken into account however.
- 5) Taking into account typical generator efficiency, fan power input (NT-cooling system) and power factor $\cos{(\partial)}=0.8$. Generator efficiency: 0.93.
- 6) Performance acc. to ISO 8528.
- 7) Fuel specification: see operation manual.
- 8) Without cooling system.

The values given in this data sheet are for information purposes only and not binding. The information given in the offer is decisive.

Standard specification

Standard engine:..... Basic parts

Cooling system: NT cooling system/intercooler

mounted Pusher-type fan

Guard

Exhaust system-

components: Turbocharger, central arrangement

(air inlet at flywheel end) Counterflange (loose) Without exhaust silencer

Filter: Dry air cleaner mounted, with

 $connection \ for \ restiction \ indicator$

Restriction indicator (loose) Fuel filter (mounted) Fuel prefilter (loose)

Governor: Mech. governor

Mech. fine speed control

Flywheel: Flywheel for 11.5" connection

 $J=1.2 \text{ kgm}^2$ (for BF4M 1012 E/EC and

BF4M 1013 E)

Flywheel for 10" and 11.5" connection $J=2.612 \text{ kgm}^2$ (for BF4M 1013 EC and

BF6M 1013 E/EC)

Adapter housing: SAE 3 housing (for BF4M 1012 E/EC and

BF4M 1013 E)

SAE 2 housing (for BF4M 1013 EC and

BF6M 1013 E/EC)

Engine mounting: Rigid engine mounting, front end

Engine electrics: Electric engine shutdown

(de-energized for shutdown) Starter motor 12 V, 3.1 kW Alternator 14 V, 55 A

Oil pressure switch (speed-dependent)

Coolant temperature sensor with

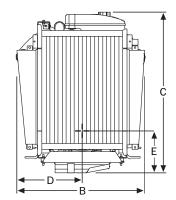
switch contact

Without cable harness and

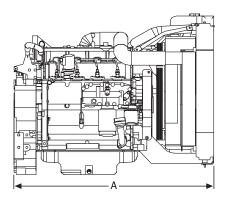
without connector

Miscellaneous: Painting

Without operation manual



Dimensions



Engine type		Α	В	С	D	E
BF4M 1012 E	mm	1069	612	859	302	235
BF4M 1012 EC	mm	1129	736	908	381	235



DEUTZ AG

Deutz-Mülheimer Str. 147-149 D-51057 Köln

Telephone: ++49 (0) 2 21-8 22-25 10 Fax: ++49 (0) 2 21-8 22-25 29

Internet: http://www.deutz.de